

## AS2300-AS2304 AS2300 Series

Optional Holdback



#### **FEATURES**



Optional holdback



1000+ combinations



Reversible handing



#### **SPECIFICATION**

Finish: Satin Chrome/Polished Brass

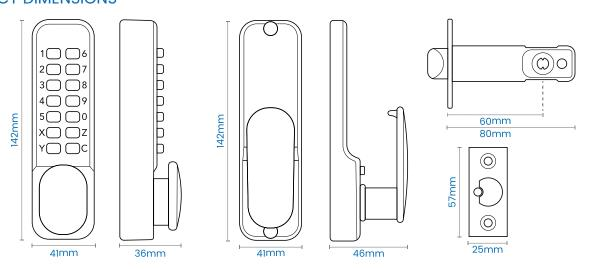
Construction: Cast housing & knob with Stainless Steel buttons

Buttons: 14 buttons - 13 coded & 1 clear

Door type: Suitable for internal and external use
Fixings: 105mm Spindle and fixing kit supplied for
door thickness of 35mm to 60mm

Deadlatch: Anti-thrust pin ensures automatic locking when the door is closed

# CODE FINISH PACKAGING AS2300 SC BOXED AS2301 PB BOXED AS2303 SC VISI AS2304 PB VISI



# AS3301 AS3300 Series

## Easy Code Change / Optional Holdback



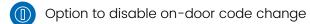
#### **FEATURES**

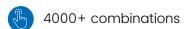


88 Quick and easy code change

Change the code without removing the unit from the door











#### **SPECIFICATION**

Finish: Satin Chrome

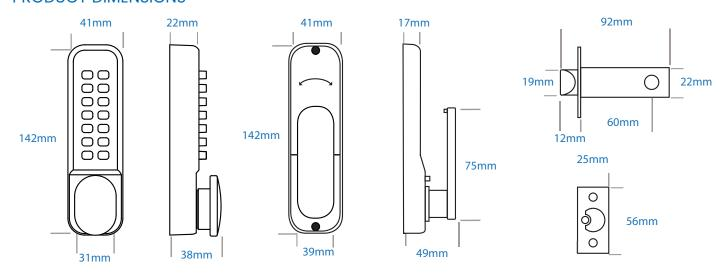
Construction: Cast housing & knob with Stainless Steel buttons

Buttons: 14 buttons - 12 coded, 1 clear & 1 code change

Fixings: 2 flat bladed spindles (80 & 100mm) and fixing kit supplied for thickness up to 54mm

Door type: Suitable for internal and external use

Deadlatch: Anti-thrust pin ensures automatic locking when the door is closed



## AS3302 AS3300 Series

## Easy Code Change / Optional Holdback



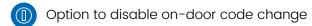
#### **FEATURES**



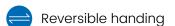
88 Quick and easy code change

Change the code without removing the unit from the door













#### **SPECIFICATION**

Finish: Stainless Steel PVD

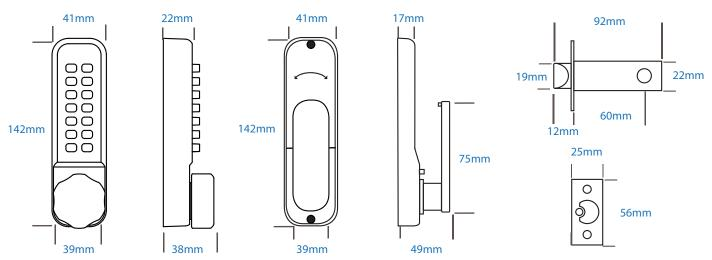
Construction: Cast housing & knob with Stainless Steel buttons

Buttons: 14 buttons - 12 coded, 1 clear & 1 code change

Fixings: 2 flat bladed spindles (80 & 100mm) and fixing kit supplied for door thickness up to 54mm

Door type: Suitable for internal and external use

Deadlatch: Anti-thrust pin ensures automatic locking when the door is closed



## AS3303 AS3300 Series

Easy Code Change / Optional Holdback / Key Override



#### **FEATURES**



88 Quick and easy code change

Change the code without removing the unit from the door



Optional holdback



Option to disable on-door code change



Key override



4000+ combinations



Reversible handing





#### **SPECIFICATION**

Finish: Satin Chrome

Construction: Cast housing & knob with Stainless Steel buttons

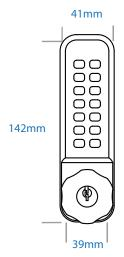
Buttons: 14 buttons - 12 coded, 1 clear & 1 code change

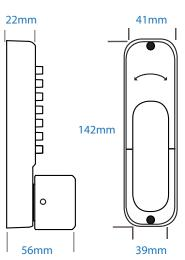
Fixings: 1 flat bladed sprung spindles (120mm) and fixing kit supplied for door thickness up to 54mm

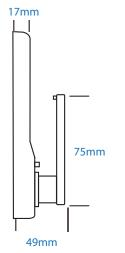
Door type: Suitable for internal and external use

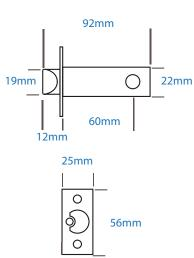
Deadlatch: Anti-thrust pin ensures automatic locking when the door is closed

Cylinder: 6 pin removable cylinder with 3 keys









# AS4301 AS4300 Series Clutched Handle



#### **FEATURES**



© Clutched handle

Protects against force -Clutch disengages latch



2000+ combinations



Reversible handing



#### **SPECIFICATION**

Finish: Satin Stainless

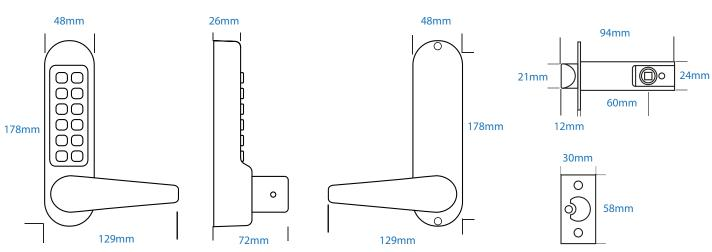
Construction: Cast housing & knob with Stainless Steel buttons

Buttons: 12 buttons - 10 Coded, 1 clear & 1 Free passage (non-functional)

Fixings: 8mm bladed spindle, fixing kit supplied for doors up to 60mm thickness

Door type: Suitable for internal and external use

Deadlatch: Anti-thrust pin ensures automatic locking when the door is closed



## AS4302 AS4300 Series

### Clutched Handle / Free Passage Mode



#### **FEATURES**



© Clutched handle

Protects against force -Clutch disengages latch



Free passage mode



2000+ combinations



Reversible handing



#### **SPECIFICATION**

Finish: Satin Stainless

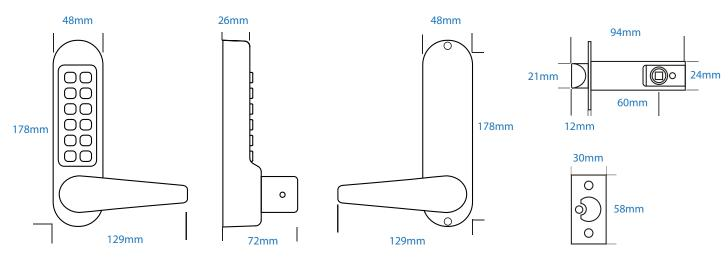
Construction: Cast housing & knob with Stainless Steel buttons

Buttons: 12 buttons - 10 Coded, 1 clear & 1 Free passage

Fixings: 8mm bladed spindle, fixing kit supplied for doors up to 60mm thickness

Door type: Suitable for internal and external use

Deadlatch: Anti-thrust pin ensures automatic locking when the door is closed



## AS4303 AS4300 Series

Easy Code Change / Free Turning Handle /

Free Passage Mode



#### **FEATURES**



88 Quick and easy code change

Change the code without removing the unit from the door



Free turning handle

Protects against force -Handle engages with code



Free passage mode



1000+ combinations



Reversible handing



#### **SPECIFICATION**

Finish: Satin Stainless

Construction: Cast housing & knob with Stainless Steel buttons

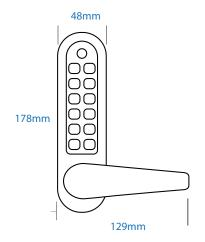
Buttons: 12 buttons - 10 Coded, 1 clear & 1 Free passage

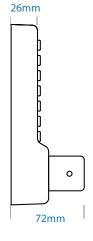
Fixings: 8mm bladed spindle, fixing kit supplied for doors up to 60mm thickness

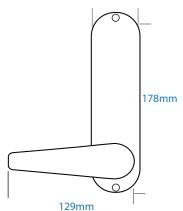
Door type: Suitable for internal and external use

Deadlatch: Anti-thrust pin ensures automatic locking when the door is closed

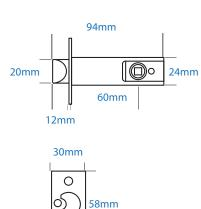
#### PRODUCT DIMENSIONS







48mm



## AS4304 AS4300 Series

## Clutched Handle / No Latch Supplied



#### **FEATURES**



Clutched handle

Protects against force -Clutch disengages latch



2000+ combinations



Reversible handing



#### **SPECIFICATION**

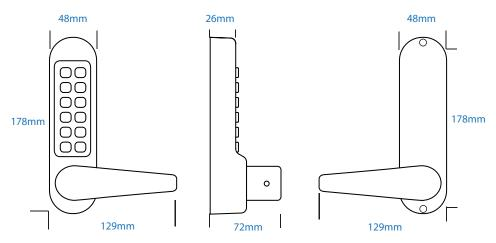
Finish: Satin Stainless

Construction: Cast housing & knob with Stainless Steel buttons

Buttons: 12 buttons - 10 Coded, 1 clear & 1 Free passage (non-functional)

Fixings: 8mm bladed spindle, fixing kit supplied for doors up to 60mm thickness

Door type: Suitable for internal and external use



## AS4305 AS4300 Series

Clutched Handle / Free Passage Mode / No Latch Supplied



#### **FEATURES**



© Clutched handle

Protects against force -Clutch disengages latch



Free passage mode



2000+ combinations



Reversible handing





#### **SPECIFICATION**

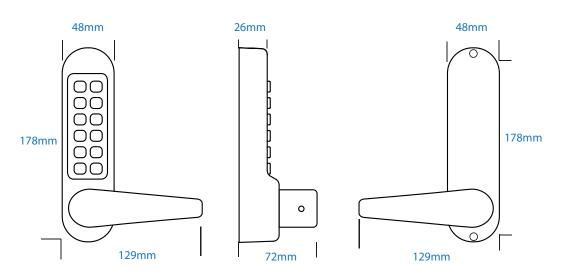
Finish: Satin Stainless

Construction: Cast housing & knob with Stainless Steel buttons

Buttons: 12 buttons - 10 Coded, 1 clear & 1 Free passage

Fixings: 8mm bladed spindle, fixing kit supplied for doors up to 60mm thickness

Door type: Suitable for internal and external use



## AS4306 AS4300 Series

Easy Code Change / Free Turning Handle / Free Passage Mode / No Latch Supplied



#### **FEATURES**



88 Quick and easy code change

Change the code without removing the unit from the door



Free turning handle

Protects against force -Handle engages with code



Free passage mode



1000+ combinations



Reversible handing



#### **SPECIFICATION**

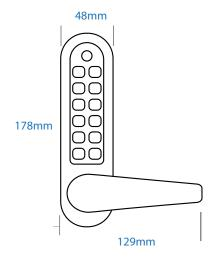
Finish: Satin Stainless

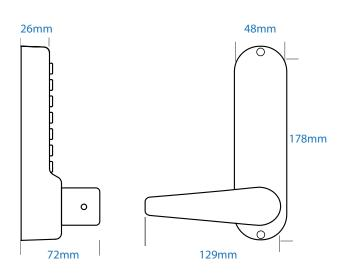
Construction: Cast housing & knob with Stainless Steel buttons

Buttons: 12 buttons - 10 Coded, 1 clear & 1 Free passage

Fixings: 8mm bladed spindle, fixing kit supplied for doors up to 60mm thickness

Door type: Suitable for internal and external use







## AS4307 AS4300 Series

## External Handle Only / Clutched Handle /

No Latch Supplied



#### **FEATURES**



Clutched handle

Protects against force -Clutch disengages latch



Ideal for use with panic hardware



2000+ combinations



Reversible handing



#### **SPECIFICATION**

Finish: Satin Stainless

Construction: Cast housing & knob with Stainless Steel buttons

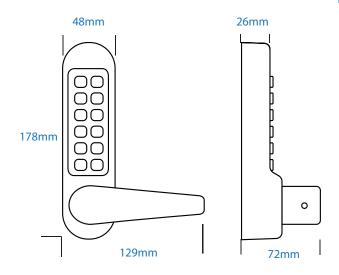
Buttons: 12 buttons - 10 Coded, 1 clear & 1 Free passage (non-functional)

Fixings: 8mm exit spindle, fixing kit supplied Door type: Suitable for internal and external use

Usage: Designed for use in conjunction with Asec Panic Hardware

or any third party panic hardware (see table to the right)

#### PRODUCT DIMENSIONS



#### **ASEC PUSH PAD**

CODE	HANDED
AS3105	Left Hand
AS3106	Right Hand

#### **ASEC PANIC LATCH**

CODE	HANDED						
AS3101	Left Hand						
AS3102	Right Hand						

## AS4308 AS4300 Series

**External Handle Only** / Easy Code Change / Free Turning Handle / Free Passage Mode /

No Latch Supplied

#### **FEATURES**



SS Quick and easy code change

Change the code without removing the unit from the door



Free turning handle

Protects against force -Handle engages with code



Ideal for use with panic hardware



Free passage mode



1000+ combinations



Reversible handing



#### **SPECIFICATION**

Finish: Satin Stainless

Construction: Cast housing & knob with Stainless Steel buttons

Buttons: 12 buttons - 10 Coded, 1 clear & 1 Free passage

Fixings: 8mm exit spindle, fixing kit supplied Door type: Suitable for internal and external use

Usage: Designed for use in conjunction with Asec Panic Hardware or any third party panic hardware (see table to the right)

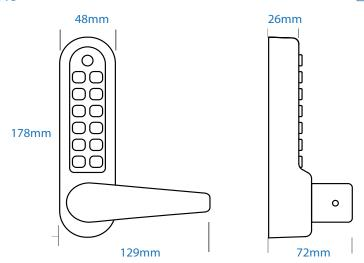
PRODUCT DIMENSIONS

#### **ASEC PUSH PAD**

CODE	HANDED
AS3105	Left Hand
AS3106	Right Hand

#### **ASEC PANIC LATCH**

	CODE	HANDED
AS3101		Left Hand
	AS3102	Right Hand



## AS4309 AS4300 Series

Easy Code Change / Free Turning Handle /

Free Passage Mode / Key Override



#### **FEATURES**



88 Quick and easy code change

Change the code without removing the unit from the door



Free turning handle

Protects against force -Handle engages with code



Free passage mode



Key override



1000+ combinations



Reversible handing



#### **SPECIFICATION**

Finish: Satin Stainless

Construction: Cast housing & knob with Stainless Steel buttons

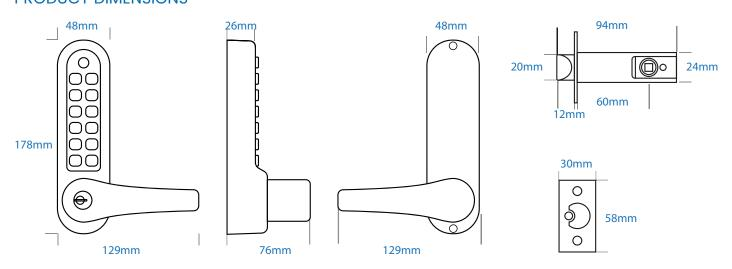
Buttons: 12 buttons - 10 Coded, 1 clear & 1 Free passage

Fixings: 8mm bladed spindle and M4 Stainless Steel screws to suit doors up to 60mm thickness

Door type: Suitable for internal and external use

Deadlatch: Anti-thrust pin ensures automatic locking when the door is closed

Cylinder: 6 pin removable cylinder with 3 keys



# Compare the range...



		AS2300 SERIES				AS3300 SERIES			AS4300 SERIES								
		AS2300	AS2301	AS2303	AS2304	AS3301	AS3302	AS3303	AS4301	AS4302	AS4303	AS4304	AS4305	AS4306	AS4307	AS4308	AS4309
0	Finish	SC	PB	SC	PB	SC	SS PVD	SC	SS	SS	SS	SS	SS	SS	SS	SS	SS
88	Quick and easy code change					•	•	•			•			•		•	•
J.	Free turning handle										•			•		•	•
(§)	Clutched keypad handle								•	•		•	•		•		
$\rightarrow$	Optional holdback	•	•	•	•	•	•	•									
$\rightarrow$	Free passage mode								•	•	•		•	•		•	•
	External code change plug					•	•	•			•			•		•	•
	Key override							•									•
<u>*</u>	Designed for use with Panic Hardware														•	•	
	Combinations	1000+	1000+	1000+	1000+	4000+	4000+	4000+	2000+	2000+	1000+	2000+	2000+	1000+	2000+	1000+	1000+
	Cycle tested	100k+	100k+	100k+	100k+	100k+	100k+	100k+	100k+	100k+	100k+	100k+	100k+	100k+	100k+	100k+	100k+
$\bigcirc$	Guarantee	5 year	5 year	5 year	5 year	5 year	5 year	5 year	5 year	5 year	5 year	5 year	5 year	5 year	5 year	5 year	5 year



# Croma Locksmiths & Security Solutions Ltd

Unit 7 & 8 Fulcrum 4 Solent Way Whiteley Hampshire PO15 7FT

#### **Contact Croma Locksmiths:**

T: 01489 566 102

E: Orders.locks@cssgplc.com

#### **Contact Croma Fire & Security:**

T: 01489 566 101 E: sales@cssgplc.com